# Hannanmetals

Systematic soil sampling for copper-silver mineralization using a portable XRF.

- a case study from the Amazon foreland basin, eastern Peru -

2021-07-02

Lars Dahlenborg, President Hannan Metals Ltd

### Hannanmetals

#### TSXV : HAN OTC: HANNE 1

# Disclaimer

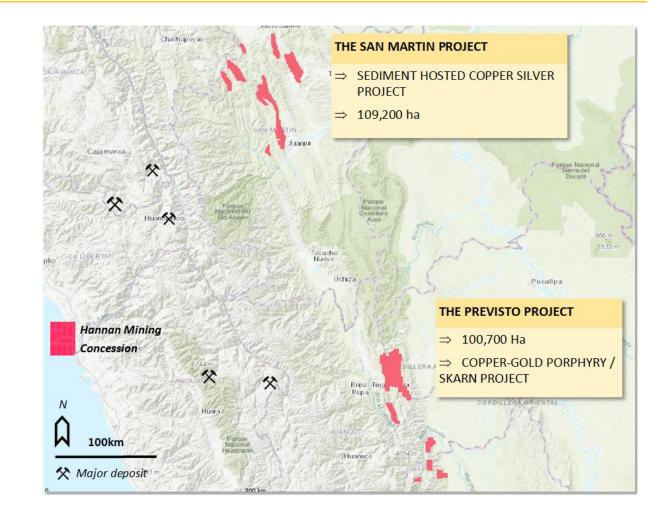
Accuracy of Information: Readers are directed to the public disclosure of Hannan Metals Limited ("Hannan") available under Hannan's profile on the System for Electronic Document Analysis and Retrieval ("SEDAR") at <u>www.sedar.com</u>. Information contained in this presentation was believed to be accurate at the time it was posted, but may be superseded by more recent public disclosure of Hannan. Hannan makes no representations or warranties as to the accuracy, reliability, completeness or timeliness of the information in this presentation.

Forward-Looking Information: Some of the statements contained in this presentation may be forward-looking statements or forward-looking information within the meaning of applicable securities laws (collectively, "forward-looking statements"). All statements herein, other than statements of historical fact, are forward-looking statements. Although Hannan believes that such statements are reasonable, it can give no assurance that such expectations will prove to be correct. Forward-looking statements are typically identified by words such as: believe, expect, anticipate, intend, estimate, postulate, and similar expressions, or are those, which, by their nature, refer to future events. Hannan cautions investors that any forward-looking statements are not guarantees of future results or performance, and that actual results may differ materially from those in forward-looking statements as a result of various factors, including, but not limited to, capital and other costs varying significantly from estimates, changes in world metal markets, changes in equity markets, planned drill programs and results varying from expectations, delays in obtaining results, equipment failure, unexpected geological conditions, local community relations, dealings with nongovernmental organizations, delays in operations due to permit grants, environmental and safety risks, and other risks and uncertainties disclosed under the heading "Risk Factors" in Hannan's most recent Annual Information Form filed on <u>www.sedar.com</u>. Any forward-looking statement speaks only as of the date on which it is made and, except as may be required by applicable securities laws, Hannan does not assume the obligation to revise or update forward-looking statements or information that may be contained in this presentation or to revise them to reflect the occurrence of future unanticipated events. Qualified Person: The qualified person for Hannan's projects, Michael Hudson, CEO for Hannan, and a Fellow of the Australasian Institute of Mining and Metallurgy, has reviewed and verified the contents of this presentation.

# Introduction

Hannan Metals Limited is a top 10 in-country Peru explorer with >2,000 sqkm of tenure

This case study will focus on the San Martin project: a sedimenthosted copper-silver target located in the Huallaga Basin of north central Peru.



TSXV : HAN

OTC: HANNE

# **Project Overview**

- ✓ Stratabound sediment-hosted copper-silver target.
- New regional play with evidence of basin wide mineralizing system active over 100s of kilometers.
- ✓ Key characteristics of stratabound sedimenthosted copper deposits are high grade mineralization in shales that are a few decimeters to several meters thick and laterally extensive over 10s to 100s of kilometers.
- ✓ Hannan controls >1090 sq km of tenure.
- ✓ Challenge is to map mineralization undercover where <1% of the bedrock outcrops.</li>



#### TSXV : HAN OTC: HANNE



# **Project Overview**



**Climate and Vegetation** 

 ✓ Rainforest with a 4-5 month dry season.

 ✓ Steep topography, dense jungle

Logistics and field conditions

- ✓ Between 1-3h walk from "4x4 road" to field camp
- ✓ Renting houses in small settlements close to work areas.
- ✓ Conditions are basic but adequate.

Hannanmetals

TSXV : HAN OTC: HANNE 5

# **Project de-risking**


- Prospecting creeks and stream sediment sampling are effective methods to reduce the search space.
- ✓ The dense vegetation in combination with very limited outcropping makes it challenging to prove the continuity of mineralization between outcrops
- ✓ Systematic soil sampling chosen to map mineralization undercover

Hannanmeta



#### SXV : HAN OTC: HANNE

# Soil survey overview



### Hannanmetals

#### TSXV : HAN OTC: HANNF

7

# **Conventional soil sampling**

- ✓ Slow and heavy every two weeks up to 800kg of soil samples was transported by horse to 4x4 road.
- Slow decision times due to logistics and laboratory TAT
- ✓ Slow results meant difficulty to align work with first response social permitting teams
- Multiple mobilization to follow-up results meant additional costs
- ✓ Great quality data!

Hannanmeta



#### TSXV : HAN OTC: HANNF

# pXRF soil sampling

Early realization that the pXRF could replace the conventional soil sample at the project.

- needed to make sure we collected robust and fit-forpurpose data
- that our staff was appropriately trained
- that we had proper quality control programs in place

Hannanmetals





#### TSXV : HAN OTC: HANNF

# Fit-for-purpose data

The prize we were after was real time decision making during soil sampling and all the good things that follow:

- Higher sampling rate = larger areas sampled
- > Easier logistics
- Results that could be communicated in a timely manner to social teams and so on

Listing key pathfinder elements:

Cu, Ag, Co, Zn, Pb, Mn, Ba, Sb, As, Ni, Hg, Re, Au, Pt, Pd, Li

The second purpose is to do lithological discrimination. We identified the following key elements:

K, Na, Ca, Mg, Si, Ba, Fe, Sc, Th, Ti, C, Zr, P, Nb, Al, V, Mo, U, Fe, S



### Hannanmetals

#### TSXV : HAN | OTC: HANNE 10

# Fit-for-purpose data

- ✓ Laboratory 4-acid ICP-MS outperforms the pXRF in most elements.
- ✓ The pXRF still produces fit-forpurpose data for many key pathfinders including copper as well as major elements.

*pXRF fit-for purpose:* Cu, Zn, Mn, Fe, As, Ni K, Ca, Mg, Ba, Si, Ti

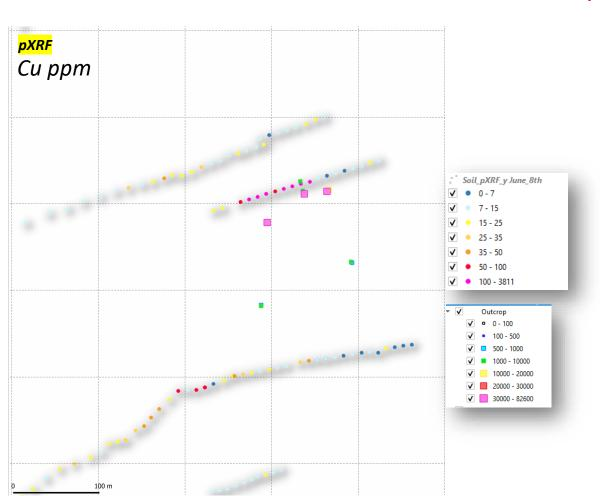
Hannanme

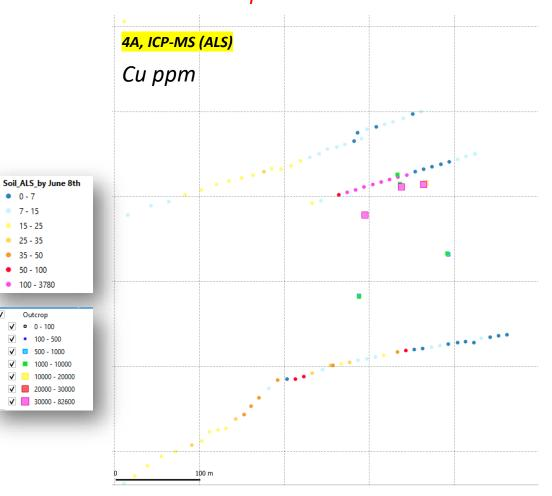
Importance	Trace element	ALS data fit-for-purpose	pXRF data fit-for-purpose		pass QC FDUP	
Importance	associated with	(single to multivariate	(single to multivariate	FDUP (ALS	(pXRF	comparison (XY-
1	Cu	yes	yes	yes	yes	yes* >10 ppm
1	Ag	close to DL/caution	no	close to DL/caution	no	no
1	Zn	yes	yes	yes	yes	yes > 30 ppm
1	Pb	yes	close to DL/caution	yes	close to DL/caution	no
2	Mn	yes	yes	yes	yes	yes*
2	Fe	yes	yes	yes	yes	yes*
3	As	yes	close to DL/caution	yes	yes	yes >9 ppm
3	Ni	yes	close to DL/caution	yes	close to DL/caution	yes
3	Co	yes	close to DL/caution	yes	close to DL/caution	caution
3	Sb	yes	no	yes	no	no*
3	Hg	not analyzed	not analyzed	not analyzed	not analyzed	not analyzed
3	Re	not analyzed	not analyzed	not analyzed	not analyzed	not analyzed
3	Cd	yes	no	yes	no	no
3	Au+PGE	not analyzed	not analyzed	not analyzed	not analyzed	not analyzed
	Major element assoicated with	ALS data fit-for-purpose (single to multivariate analysis)	pXRF data fit-for-purpose (single to multivariate analysis)	pass QC (ALS results)	pass QC (pXRF results)	pass pXRF vs ALS comparison (XY-plot)
1	κ	yes	yes	yes	yes	yes*
1	Na	yes	not analyzed	yes	not analyzed with p)	not analyzed with pXRF
1	Ca	yes	yes	yes	yes	yes*
1	Mg	yes	yes	yes	yes	yes*
1	Ва	yes	yes	yes	yes	yes*
1	Si	not analyzed	yes	not analyzed	yes	not analyzed with pXRF
	Other elements	ALS data fit-for-purpose (single to	pXRF data fit-for-purpose (single to	pass QC (ALS	pass QC (pXRF	pass pXRF vs ALS comparison
	Ті	multivariate analysis) yes	multivariate analysis) yes	results)	results) yes	(XY-plot) yes*
	Sc	yes	no	yes		not analyzed with pXRF
	V	yes	caution	yes	not analyzed with p	
	Zr	yes	yes	yes	yes	no*
	Al	yes	yes		yes	caution
	s	yes	yes	yes yes	yes	-
	-				yes	no
	Element for lithological discrimination (Halley)	application	with ALS data	with pXRF data		
	Ca - Mg	limestone vs dolomite	yes	yes		
	Sc vs Th, Ti, V, Zr, P, Nb	provenance review	yes	no		
	Ca vs Al	quartz vs clay vs carbonate	yes	yes		
	Ca-Al-Si ternary	quartz vs clay vs carbonate	no	yes		
	Fe vs Al	sedimentary iron fm.	yes	yes		
	Sc vs V	organic carbon	yes	no		
	V vs Mo, U, Cr	organic carbon	yes	no		
	Fe vs S	diagenetic sulfides	yes	no		
	K/Al vs Na/Al	sericite vs albite	yes	no		
	Ca-K-Na	mineralogy	yes	no		
	Al-K-Mg	mineralogy	yes	yes		
	Ca-Fe-S	anhydrite	yes	no		
	Cu/Sc	Cu-sulfide anomalies and depletion	yes 🚽	no		

To determine the most cost effective but fit-purpose sampling and pXRF assay protocol

*Comparison to known sites of mineralization:* 

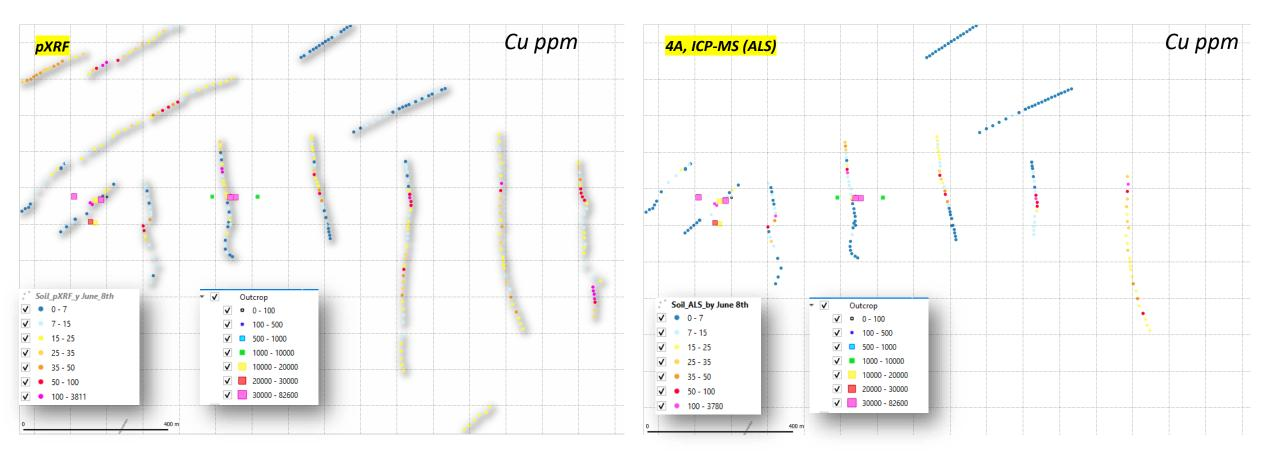
- Excellent spatial correlation between ALS and pXRF copper data.
- ✓ Detection of the same anomalies, similar dynamic range of anomalies.
   ✓ Very good correlation with known outcrop mineralization





To nut out the most cost effective but still fit-purpose sampling and pXRF assay protocol

- ✓ Excellent spatial correlation between ALS and pXRF copper data.
- ✓ Detection of the same anomalies, similar dynamic range of anomalies.
- ✓ Very good correlation with known outcrop mineralization



# Comparison to known sites of mineralization:

To determine the most cost effective but still fit-purpose sampling and pXRF assay protocol

For best results we want to achieve a homogenous, compacted and dry sample (with minimal effort!)





Assay directly in the sample hole ? Multiple spots and average possible. Easy logistics...

Great idea but not practical in the rain forest, over saturated soils and sudden showers will stop work

### Hannanmetals

#### TSXV : HAN OTC: HANNF

To determine the most cost effective but still fit-purpose sampling and pXRF assay protocol

For best results we want to achieve a homogenous, compacted and dry sample (with minimal effort!)



- Works well but plastic film has impact on some elements.
- ✓ Sample is humid.

Hannanmetals

Does not eliminate the logistics involved in conventional soil sampling.



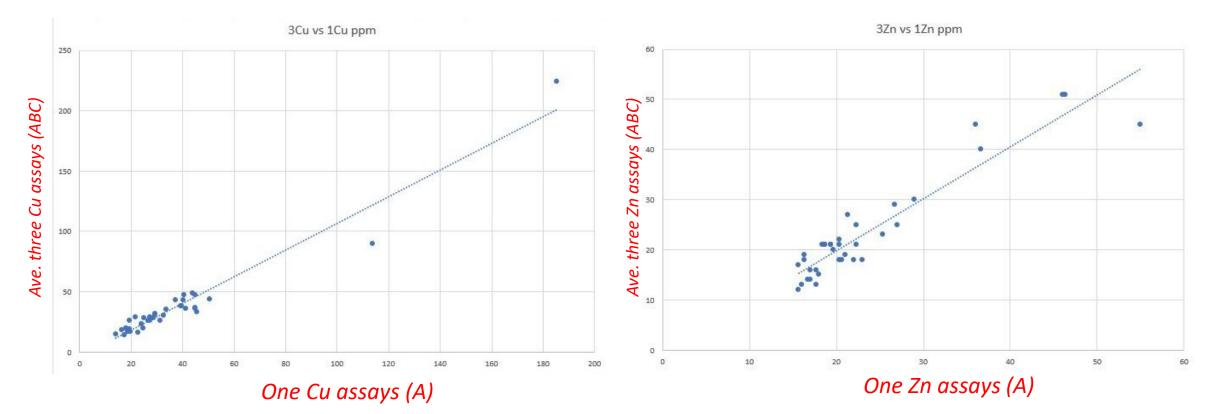
### TSXV : HAN OTC: HANNE 15

To determine the most cost effective but still fit-purpose sampling and pXRF assay protocol

✓ Three times the work without major data uplift.

#### Procedure


- 3 unique samples from the same sample hole A/B/C
- Pellets of A/B/C -> Dry in microwave
- Analyze of 3 beams for 30s.



# **Key learnings for fit-for-purpose data**

# 1 Sampling

- Remove rock fragment and homogenize the soil in the hole prior to sampling
- ✓ Sample at least 9 different parts of the hole with a small teaspoon.



17

# **Key learnings for fit-for-purpose data**

2 Assay

Use bottle caps to make a soil pellet

Dry the sample in a microwave

Use the Olympus workstation for safe sample handling

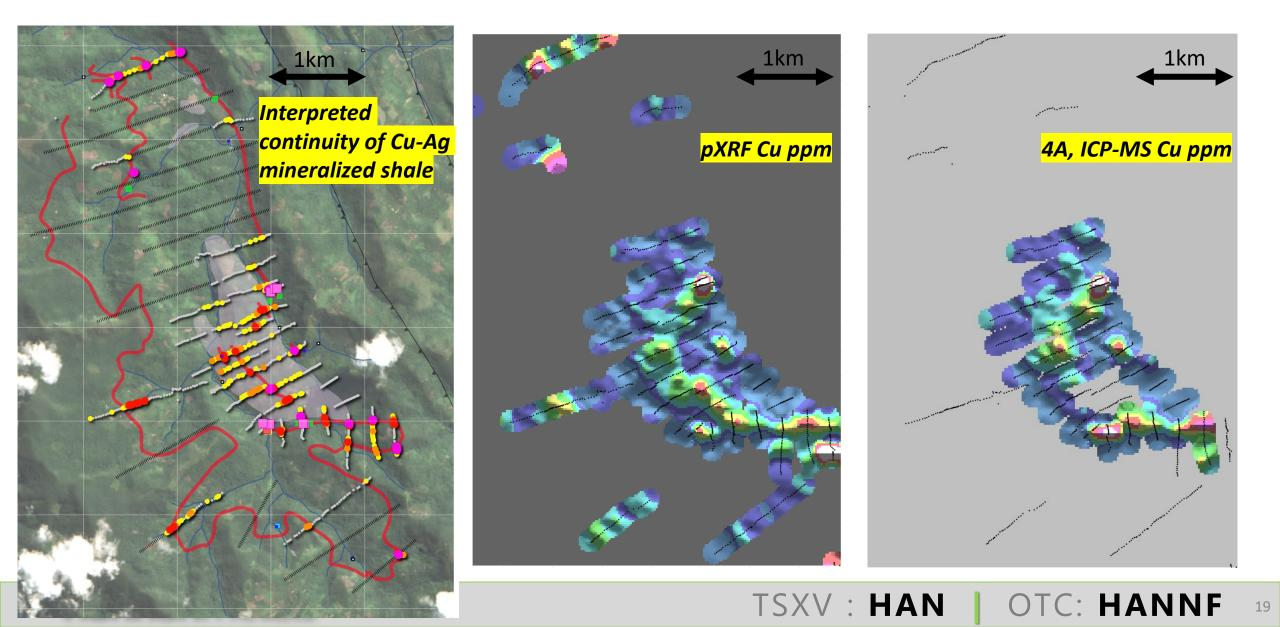


OTC: HANNF

18

TSXV : HAN

# Data interpretation and decision making



# Summary

Fit-for-purpose data is achievable for key pathfinder elements and major elements.

Real time decision making to determine infill or extension of sample traverses.

Controlled office laboratory with QAQC program of:

- ✓ Duplicate 1/10 sample: 2 kg of soil sample to send to ALS for 4A + ME-MS61
- ✓ Field duplicate 1/20 pXRF sample
- ✓ Measurement of CRM NIST 2711a every 1/20

60 % faster sampling

Hannanm

Payback time of one unit is ~4months at current sampling rate (only accounting for hard assay costs)

The bigger area surveyed the greater chance for a discovery.

#### 600 500 400 300 200 100 Ω March April May June pXRF soil sampling Conventional soil with laboratory sampling duplicates at 1/10

Soil samples per month

TSXV : HAN 📔 OTC: HANNF

20

# **Results from lab duplicates**

#### Comparison of result of pXRF vs laboratory ICP-MS, four acid digest.



3 beams x 30s "dry sample"

Hannanmetals

VS

SAMPLE PREPARATION				
ALS CODE	DESCRIPTION			
WEI-21	Received Sample Weight			
DRY-22	Drying – Maximum Temp 60C			
BAG-01	Bulk Master for Storage			
PUL-QC	Pulverizing QC Test			
LOG-22	Sample login – Rcd w/o BarCode			
SCR-41	Screen to -180um and save both			
PUL-31	Pulverize up to 250g 85% <75 um			

ANALYTICAL PROCEDURES						
ALS CODE	DESCRIPTION	INSTRUMENT				
ME-MS61	48 element four acid ICP-MS					

TSXV : HAN

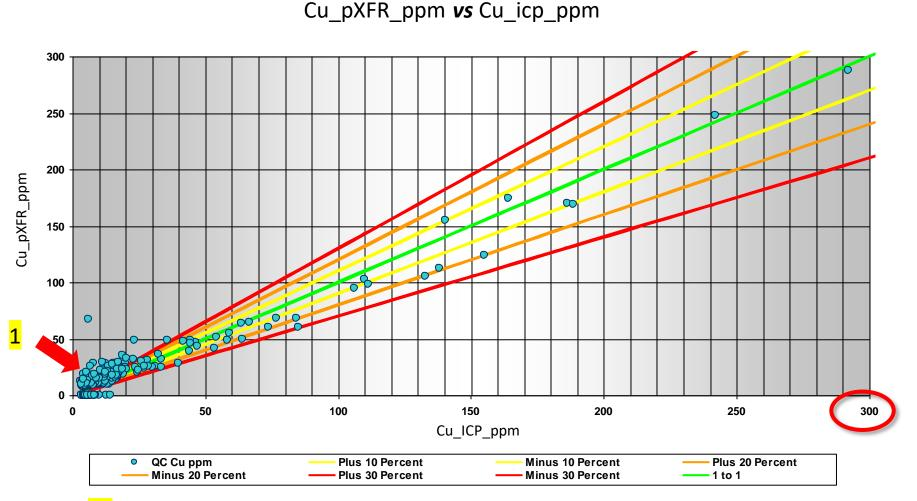
OTC: HANNF

21

~2kg sample

N=400 samples analysed both with pXRF and ME-MS61 (4A)

# ICP vs pXRF Cu results (<300 ppm)



1: closer to the DL the reproducibility is reduced of the pXRF

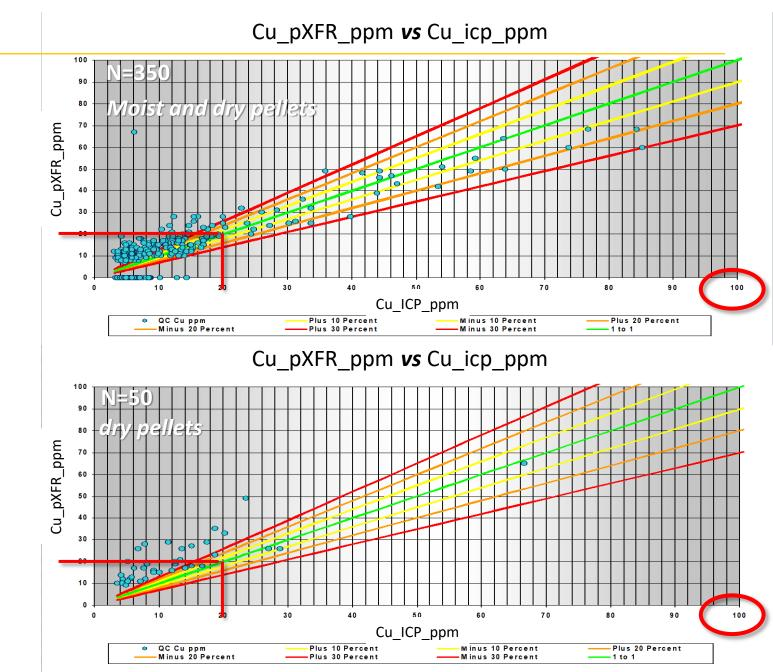


# ICP vs pXRF Cu results (<100 ppm)

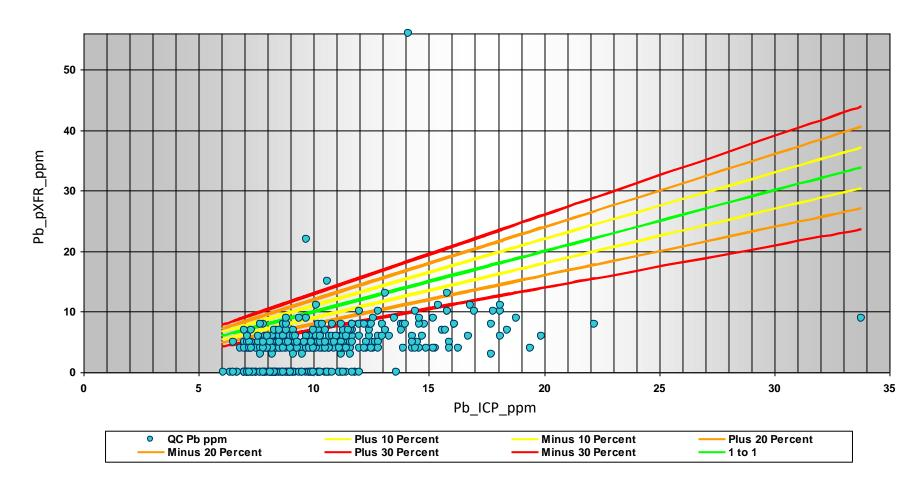
>20 ppm Cu is considered anomalous

Data <15 ppm is "noisier" but difficult to improve due to limitations of the pXRF.

Drying of pellets seems to improve the data with less "ND" results of the duplicate sample.



# Pb results

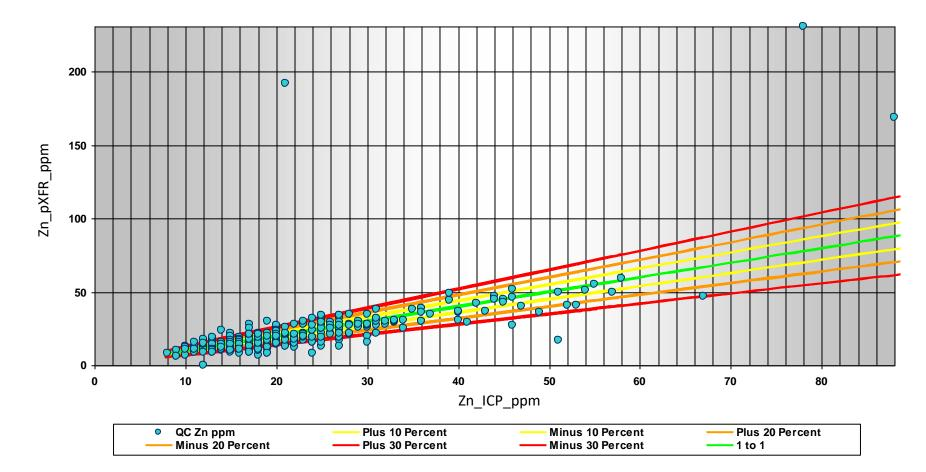


TSXV : HAN | OTC: HANNF

24

Pb\_pXFR\_ppm *vs* Pb\_icp\_ppm

# Zn results

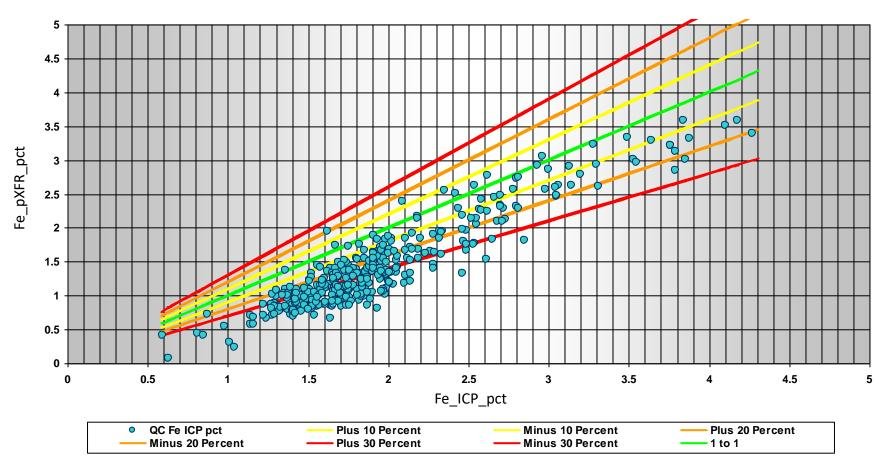


TSXV : HAN | OTC: HANNF

25

Zn\_pXFR\_ppm *vs* Zn\_icp\_ppm

# Fe results



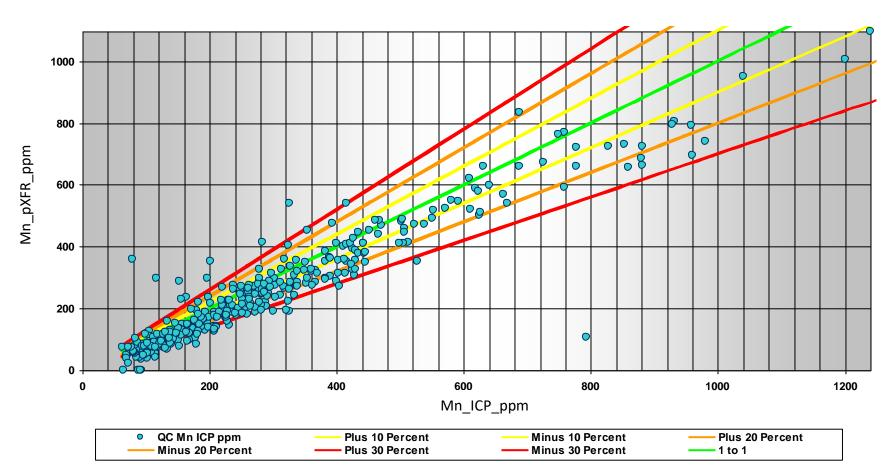
TSXV : HAN

OTC: HANNF

26

Fe\_pXFR\_ pct *vs* Fe\_icp\_ pct

# Mn results

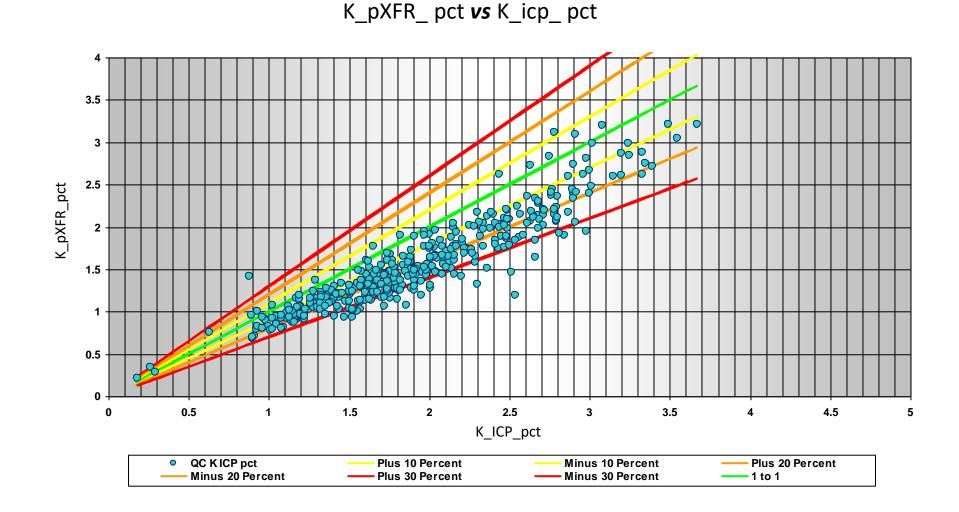


Mn\_pXFR\_ppm *vs* Mn\_icp\_ppm

Hannanmetals

TSXV : HAN OTC: HANNE 27

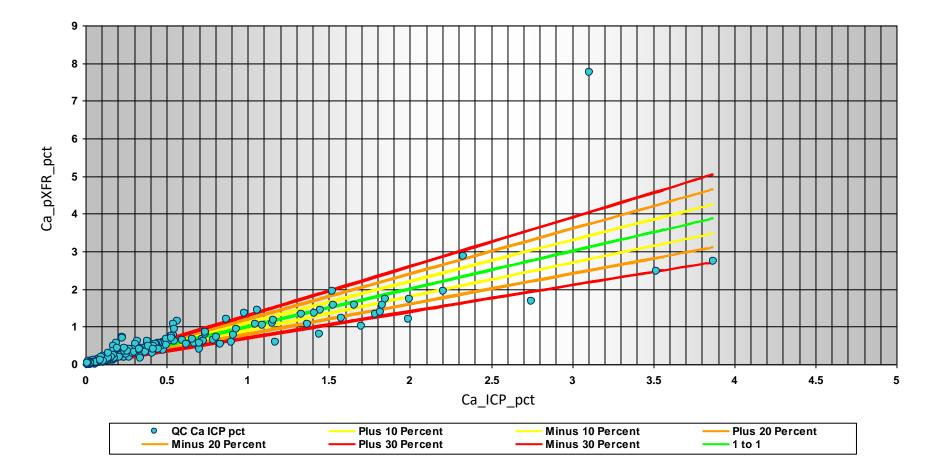
# K results



TSXV : HAN | OTC: HANNF

28

### Ca results



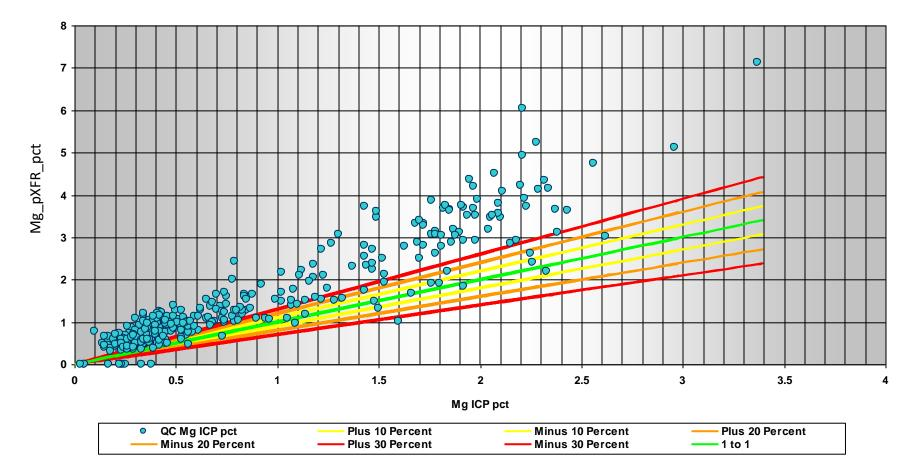
TSXV : HAN | OTC: HANNF

29

Ca\_pXFR\_pct *vs* Ca\_icp pct



# ICP vs pXRF Mg results



Mg\_pXFR\_ppm *vs* Mg\_icp\_pct

# Field duplicates pXRF

# 2<sup>nd</sup> sample from the same sample hole.

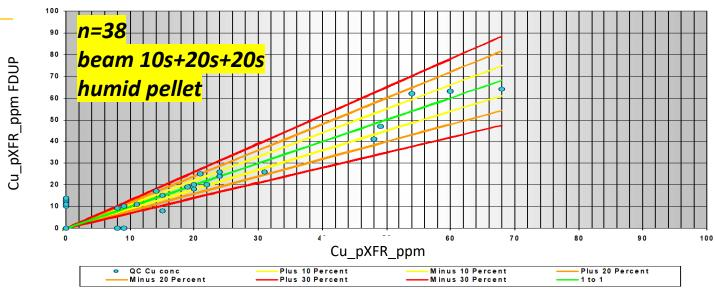
n= 55

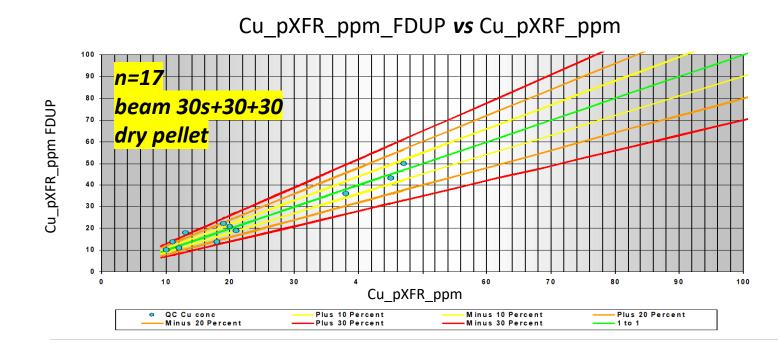
Frequency 1 in 20



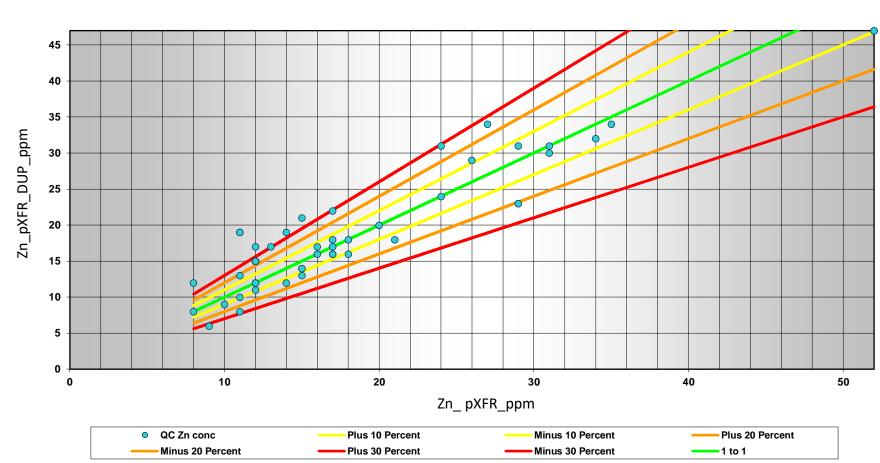
Cu results

Cu\_pXFR\_ppm\_FDUP *vs* Cu\_pXRF\_ppm





# Zn results



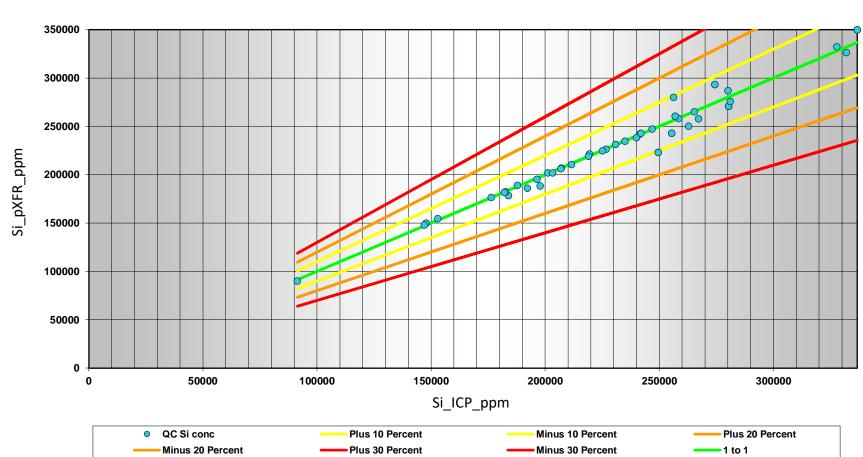
TSXV : HAN | OTC: HANNF

33

pXRF fdup: Zn ppm



### Si results



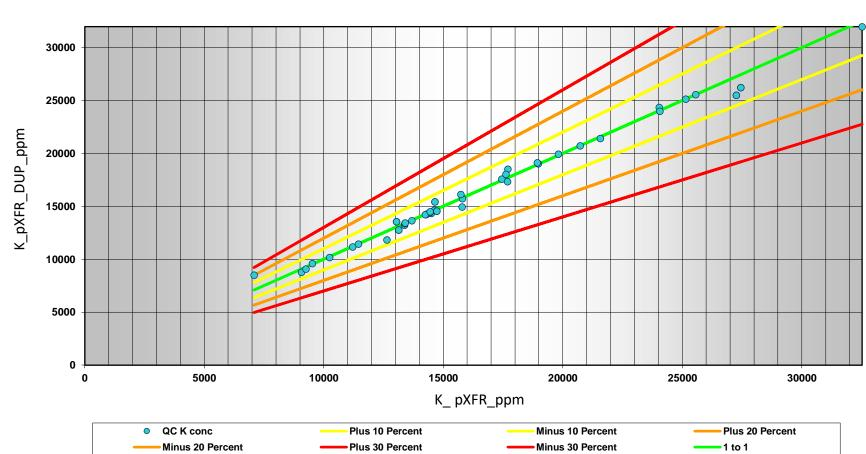
TSXV : HAN | OTC: HANNF

34

pXRFdup: Si ppm



# K results



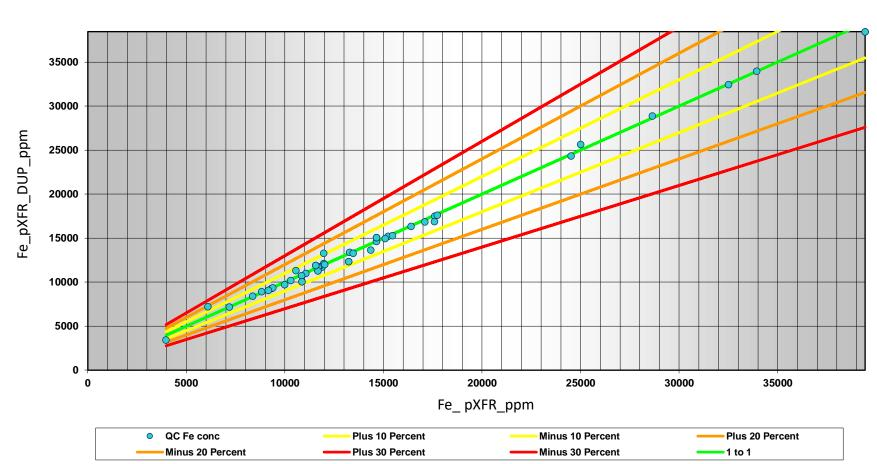
TSXV : HAN | OTC: HANNF

35

pXRFdup: K ppm



# Fe results

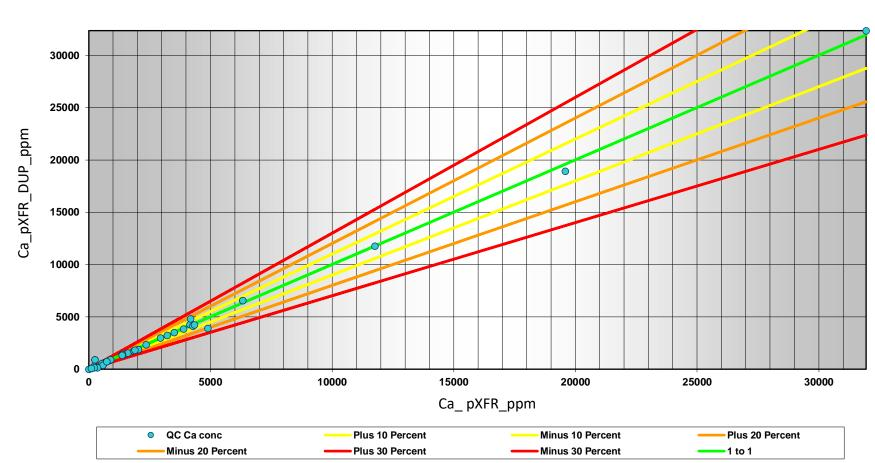


pXRFdup: Fe ppm



36

### Ca results

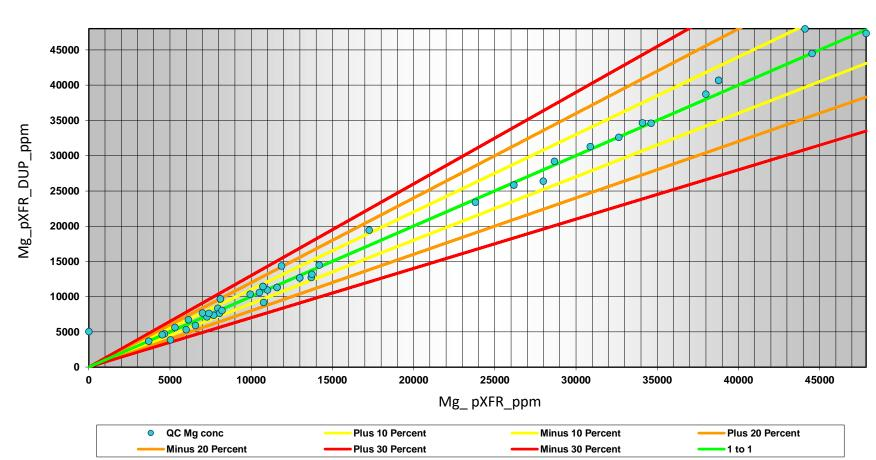


pXRFdup: Ca ppm

### Hannanmetals

TSXV : HAN OTC: HANNE 37

# Mg results



pXRFdup: Mg ppm

### Hannanmetals

TSXV : HAN OTC: HANNE 38