

Disclaimer

Accuracy of Information: Readers are directed to the public disclosure of Hannan Metals Limited ("Hannan") available under Hannan's profile on the System for Electronic Document Analysis and Retrieval ("SEDAR") at www.sedar.com. Information contained in this presentation was believed to be accurate at the time it was posted, but may be superseded by more recent public disclosure of Hannan. Hannan makes no representations or warranties as to the accuracy, reliability, completeness or timeliness of the information in this presentation.

Forward-Looking Information: Some of the statements contained in this presentation may be forward-looking statements or forward-looking information within the meaning of applicable securities laws (collectively, "forward-looking statements"). All statements herein, other than statements of historical fact, are forward-looking statements. Although Hannan believes that such statements are reasonable, it can give no assurance that such expectations will prove to be correct. Forward-looking statements are typically identified by words such as: believe, expect, anticipate, intend, estimate, postulate, and similar expressions, or are those, which, by their nature, refer to future events. Hannan cautions investors that any forward-looking statements are not guarantees of future results or performance, and that actual results may differ materially from those in forward-looking statements as a result of various factors, including, but not limited to, capital and other costs varying significantly from estimates, changes in world metal markets, changes in equity markets, planned drill programs and results varying from expectations, delays in obtaining results, equipment failure, unexpected geological conditions, local community relations, dealings with nongovernmental organizations, delays in operations due to permit grants, environmental and safety risks, and other risks and uncertainties disclosed under the heading "Risk Factors" in Hannan's most recent Annual Information Form filed on www.sedar.com. Any forward-looking statement speaks only as of the date on which it is made and, except as may be required by applicable securities laws, Hannan does not assume the obligation to revise or update forward-looking statements or information that may be contained in this presentation or to revise them to reflect the occurrence of future unanticipated events. Qualified Person: The qualified person for Hannan's projects, Michael Hudson, CEO for Hannan, and a Fellow of the Australasian Institute of Mining and Metallurgy, has reviewed and verified the contents of this presentation.

Overview

- ✓ Hannan is a first mover in the highly prospective subAndean region of Peru
- ✓ Secured dominant land positions in Huallaga and Pachitea basins, top 10 tenure holder in Peru
- ✓ Completed one of the larger joint venture agreements in the junior space 2020
- ✓ Looking to repeat, plans for 2021 exploring 1,209 sq km in own right





Capital Structure

TMX TSX Venture Exchange HAN

OTCPink HANNF

INSIDERS: 16%

SHARES ON ISSUE: 81.0 M

FULLY DILUTED: 111.1 M

RECENT PRICE: C\$0.47 (16 Mar)

MARKET CAP: C\$38.1 M

CASH: C\$1.5 M

ENTERPRISE VALUE: C\$36.6 M



Options					
Expiring November 14, 2021	\$0.10	861,000			
Expiring November 15, 2021	\$0.10	120,000			
Expiring February 1, 2022	\$0.26	50,000			
Expiring January 23, 2023	\$0.25	3,545,000			
Expiring May 28, 2023	\$0.28	100,000			
Expiring July 21, 2023	\$0.44	250,000			
Expiring August 11, 2023	\$0.455	250,000			
Expiring September 4, 2023	\$0.13	250,000			
Expiring October 8, 2023	\$0.365	100,000			
Warrants					
Expiring April 24, 2021	\$0.15	1,402,500			
Expiring April 30, 2021	\$0.15	322,500			
Expiring July 6, 2021	\$0.25	6,819,300			
Expiring February 18, 2022	\$0.30	14,016,588			
Expiring July 13, 2022	\$0.35	2,000,000			



Directors & Officers



Michael Hudson (Chairman & CEO): B.Sc. (Hons), GDipAppFin, FAusIMM. MAIG



Lars Dahlenborg (President): MSc. MAIG



David Henstridge (Director): B.Sc. (Hons), FAusIMM, MAIG, MGSAust



Georgina Carnegie (Director): B.Com, AM Harvard



Ciara Talbot (Director): B.Sc. (Honours)



Nick DeMare (Director): CPA, CA



Mariana Bermudez (Corporate Secretary)



Quinton Hennigh – Technical Adviser

Hannan is managed by a group with careers built in the exploration industry.

In recent years, the group has raised more than US\$100M for European and Peruvian exploration and development.

Hannan management is highly experienced with a long history of working in Peru.



Peru Top 10 Tenure Holder

"Some of the world's largest mining companies share our belief that big grassroots discoveries are best made within big land positions"

RANK	Owner	sq km	Market Cap US\$M
1	FRESNILLO PERU S.A.C.	6,873	12,043
2	NEXA RESOURCES PERU S.A.A (incl. COMPANIA MINERA MILPO S.A.A.)	4,743	1,080
3	S COMPANIA MINERA ARES S.A.C. (HOCHSCHILD MINING PLC)	4,580	1,566
4	SOCIEDAD MINERA VICUS EXPLORACIONES S.A.C. (AURANIA RESOURCES LTD)	4,022	125
5	S COMPANIA DE MINAS BUENAVENTURA S.A.A.	3,738	2,857
6	5 VALE EXPLORATION PERU S.A.C.	3,478	97,060
7	BHP BILLITON WORLD EXPLORATION INC. SUCURSAL DEL PERU	2,651	183,173
8	B NEWMONT PERU S.R.L.	2,177	50,440
_9	MINERA BARRICK MISQUICHILCA S.A.	2,151	42,660
10	HANNAN METALS LTD	1,869	28
11	RIO TINTO MINING AND EXPLORATION S.A.C.	1,863	155,708

The top ten Peruvian tenure holders average US\$50B market capitalization and combined hold 18.0% of the tenure held in Peru

Top ranked Peruvian tenure holders at the end of December 2020, considering granted mining concession and application. The table highlights ranked area under tenure and market capitalization. Source: https://geocatmin.ingemmet.gob.pe/geocatmin/

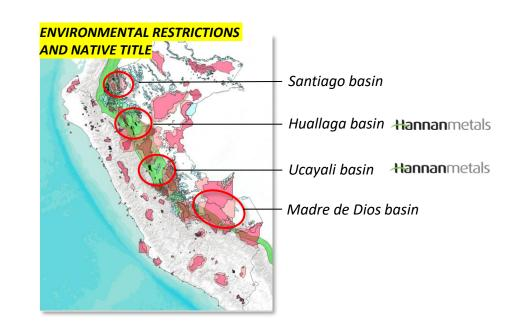


Defining Large Mineralizing Systems In Peru's Frontier Areas

The sub-Andean zone of Peru is prospective for intrusive related systems such as copper-gold porphyry, skarn, epithermal, IOCG's as well as sediment hosted copper-silver and MVT (Zn-Pb) mineralization.

TSXV: HAN

- Historically challenging to work in
- Only 15% of the zone is without restrictions
- Hannan has spent 2.5 years understanding the opportunity in the Huallaga and Ucayali basins
- First mover and secured a dominant land position





Hannanmetals



PERU

Hannan Metals Peru SAC
San Martin – JOGMEC JV Cu-Ag

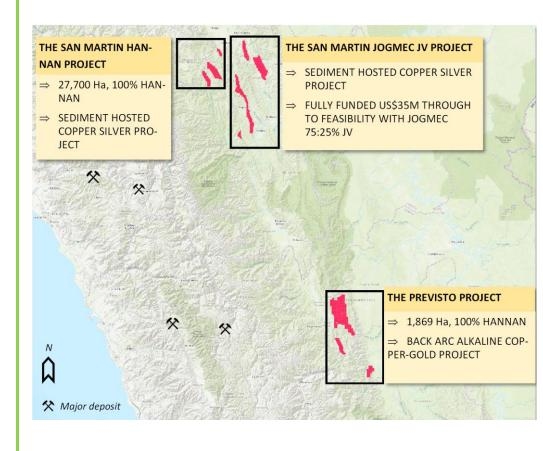
Hannan Resources Peru SAC
San Martin Hannan Cu-Ag
Previsto Project Pachitea Basin Cu-Au
Other generative ground Cu-Au



IRELAND

Hannan Metals Ireland Ltd

The Clare Project Zn-Pb-Ag-Cu





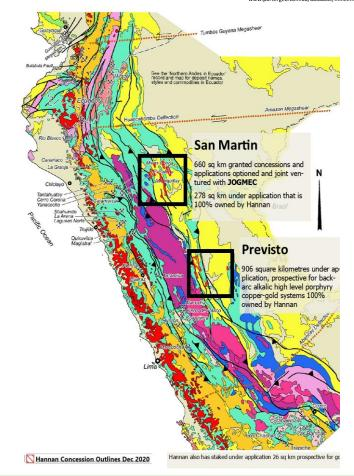
Hannan in Peru

SAN MARTIN

- ➤ 2020 deal with Japan Oil, Gas and Metals National Corporation ("JOGMEC")
- ➤ JOGMEC has the option to earn up to a 75% beneficial interest in the San Martin Project by spending up to US\$35,000,000 to deliver to the joint venture a feasibility study on 660 sq km

PREVISTO

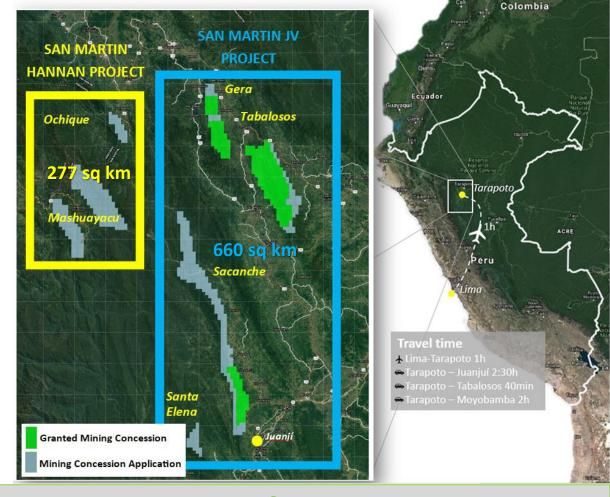
➤ At **Previsto**, 932 square kilometres of mining concession applications prospective for back-arc alkalic high level porphyry copper-gold systems in central eastern Peru





San Martin

- ✓ Well defined search space.
- ✓ Basin wide mineralizing process.
- ✓ High grade coppersilver mineralization in 500m wide stratigraphic window.

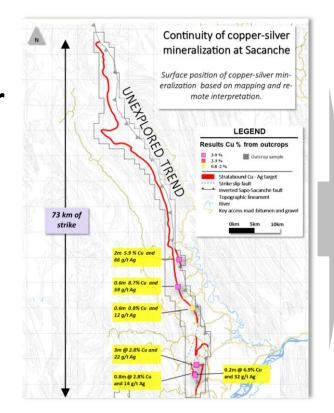


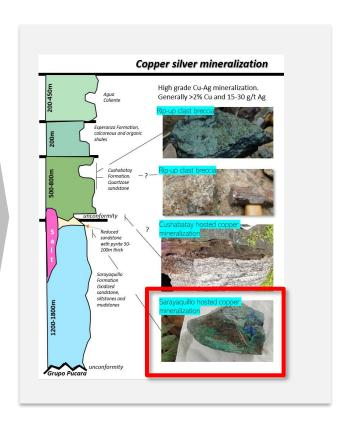


Sacanche stratiform Cu-Ag mineralization

✓ Mineralized shaley unit over 80km

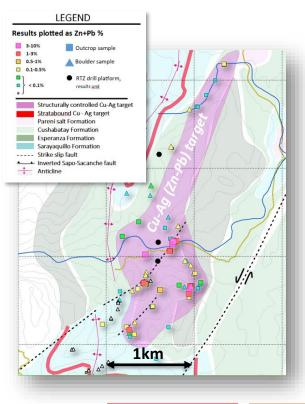
- ✓ High grade copper-silver
- ✓ Width 0.5-3 metres








Sacanche structurally hosted Cu-Ag mineralization



- ✓ Zoned system
- ✓ Mineralized sandstone unit
- ✓ Base metal and gossanous alteration in outcrops over km
- ✓ High grade copper-silver float





Copper zone /cc/bo/cpy





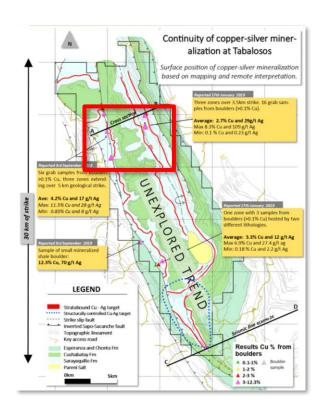
Zinc zone /sph







Tabalosos Cu-Ag mineralization



CHANNEL RESULTS

- 2.0 metres @ 4.9% copper and 62 g/t silver (partially sampled);
- 6.2 metres @ 0.8% copper and 19 g/t silver (full sample);

including 1.3 metres @ 3.5% copper and 86 g/t silver;

- **0.4 metres @ 6.3% copper, 152 g/t silver** (partially sampled);
- **0.4 metres @ 7.2% copper, 163 g/t silver** (partially sampled);
- 1.0 metre @ 6.3% copper and 101 g/t silver (partially sampled);
- 1.8 metres @ 3.7% copper and 42 g/t silver (partially sampled);

including 1.2 metres @ 5.4% copper and 62 g/t silver

2.2 metres @ 2.4% copper and 29 g/t silver (full sample);

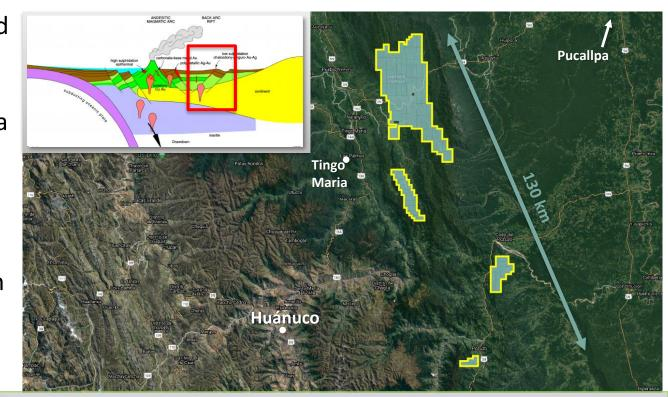
including 0.7 metres @ 5.9% copper and 70 g/t silver



Previsto 906 sq km - 100 % owned by Hannan

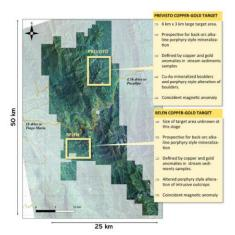
Targeting intrusive related systems such as copper-gold porphyry, skarn and epithermal.

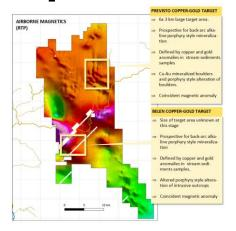
- ✓ First principle greenfield project
- ✓ Well defined target area supported by multiple datasets
- ✓ Confirmed alkali porphyry mineralization in boulders



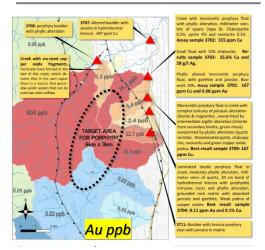


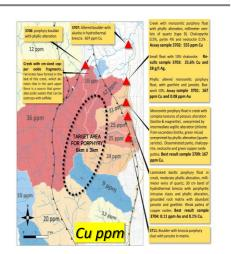
Previsto 906 sq km - 100 % owned by Hannan














Budget and Time lines

Active COVID-safe field programs underway – 2021 a year of discovery

SAN MARTIN – JOGMEC JV US\$2M

✓ 2021 Aim: Continue to build basin scale project, determine continuity at varying scales

PREVISTO – 100 % HANNAN US \$700K

✓ 2021 Aim: Define significant gold-copper porphyry district





Summary

- Opening up new search spaces via grassroots discovery
- ✓ \$35M JV with JOGMEC
- ✓ Dominant land positions in Peru frontier areas next generation Cu-Ag and Cu-Au deposits
- Collecting data, making discoveries, creating value

